# Shielded Drum Core Inductor

PA4321 Series







Height: 5.1 Max

**Footprint:** 10.5mm x 10.3mm Max

**Current Rating:** up to 7.8A

Inductance Range: 1.5uH to 470uH

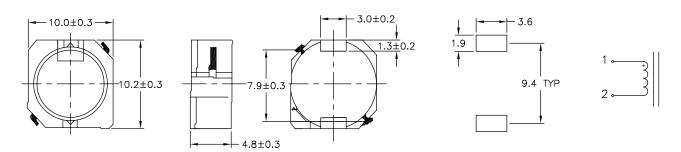
	Electrical Specifications @ 25°C — Operating Temperature -40°C to 125°C											
PART NUMBER	Inductance 100 KHz, 100 mV (uH ±20%)	Rated Current (A)	DCR (mOHMS MAX)	Saturation Current (Typical) A			Heating Current					
				10% Drop	20% Drop	30% Drop	20°C Rise	40°C Rise				
PA4321.152NLT	1.5	7.80	5.1	5.44	7.80	10.5	7.41	10.80				
PA4321.332NLT	3.3	6.32	10	4.62	6.32	7.38	5.04	7.22				
PA4321.103NLT	10	3.84	23	3.08	3.84	4.32	3.99	4.79				
PA4321.333NLT	33	2.14	68	1.66	2.14	2.42	2.12	2.80				
PA4321.683NLT	68	1.60	176	1.28	1.60	1.70	1.39	1.88				
PA4321.104NLT	100	1.20	224	0.99	1.20	1.36	1.09	1.48				
PA4321.334NLT	330	0.69	748	0.57	0.69	0.76	0.57	0.82				
PA4321.474NLT	1470	0.52	886	0.43	0.52	0.62	0.50	0.72				

#### NOTES:

- Actual temperature of the component during system operation (ambient plus temperature rise) must be within the standard operating range.
- The Saturation Current is the current at which the initial inductance drops approximately by
  the value shown at the stated ambient temperature. This current is determined by placing the
  component in the specified ambient environment and applying a short duration pulse current
  (to eliminate self-heating effect) to the component.
- 3. The Rated Current the value shown is the DC current required to raise the component temperature by the value shown. Take note that the component's performance varies depending on the system condition. It is suggested that the component be tested at the system level, to verify the temperature rise of the component during system operation.
- The inductance tolerance of the .152NLT and .332NLT is ± 30% all other values are ±20%.

Mechanical Schematic

## PA4321.XXXNLT



FINAL OUTLINE

SUGGESTED LAYOUT

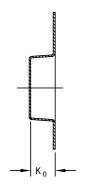
pulseelectronics.com P788.A (09/16)

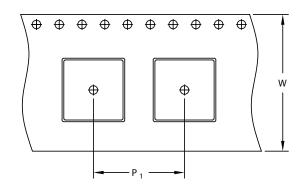
## Shielded Drum Core Inductor

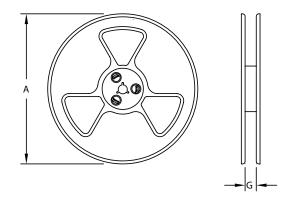
PA4321 Series



## **TAPE & REEL INFO**







SURFACE MOUNTING TYPE, REEL/TAPE LIST											
TYPE	REEL SIZE (mm)		TAPE SIZE (mm)			QTY					
ITPE	A	G	<b>P</b> 1	W	Ko	PCS/REEL					
PA4321.XXXNLT	Ø330	24.5	16	24	5.4	750					

#### For More Information

**Pulse Worldwide** Headquarters 12220 World Trade Drive San Diego, CA 92128 U.S.A.

Tel: 858 674 8100

Fax: 858 674 8262

**Pulse Europe** Pulse Electronics GmbH Am Rottland 12 58540 Meinerzhagen Germany

Tel: 49 2354 777 100

Fax: 49 2354 777 168

**Pulse China Headquarters** B402, Shenzhen Academy of Aerospace Technology Bldg. 10th Kejinan Road High-Tech Zone Nanshan District

Shenzhen, PR China 518057 Tel: 86 755 33966678

Fax: 86 755 33966700

**Pulse North China** Room 2704/2705 Super Ocean Finance Ctr. 2067 Yan An Road West Shanghai 200336

China

Tel: 86 21 62787060 Tel: 65 6287 8998 Fax: 86 2162786973 Fax: 65 6287 8998

**Pulse South Asia** 

135 Joo Seng Road

PM Industrial Bldg.

Singapore 368363

#03-02

**Pulse North Asia** 

3F, No. 198 Zhongyuan Road Zhongli City Taoyuan County 320 Taiwan R. O. C.

Tel: 886 3 4356768 Fax: 886 3 4356823 (Pulse) Fax: 886 3 4356820 (FRE)

Performance warranty of products offered on this data sheet is limited to the parameters specified. Data is subject to change without notice. Other brand and product names mentioned herein may be trademarks or registered trademarks of their respective owners. © Copyright, 2016. Pulse Electronics, Inc. All rights reserved.

> P788.A (09/16) pulseelectronics.com 2